

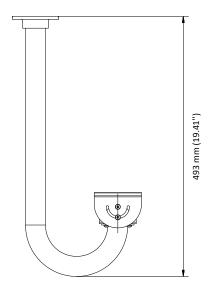
DS-1269ZJ-P

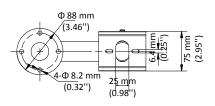
Pendant Mount

Feature

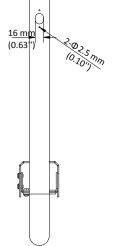
- Enables the pan position adjustment from 0° to 360°, tilt position adjustment from -60° to 60°
- Routing cables inside the mount provides high reliability
- Applied to both indoor and outdoor conditions

Dimension









Available Model



Parameter

Model	DS-1269ZJ-P
Parameters	Pendant Mount
Appearance	Platinum Gray
Material	Aluminum Alloy
Dimension	Φ 88 × 493 mm × 246 mm (3.46" × 19.41" × 9.69")
Weight	Approx. 540 g (1.19 lb.)

Note

- The mount should be installed on a flat surface.
- Waterproof rubber is necessary for the outdoor application.
- The wall should be capable of supporting at least 3 times as much as the total weight of the camera and the mount.
- The maximum load capacity of the mount is 6 kg (13.23 lb.).