

DS-TMG420/A Barrier Gate with Straight Boom Pole

DS-TMG420-X series barrier gate is applicable to entrance and exit management. It is widely used in road toll stations, parking lots, communities, enterprise entrances and exits, etc. to manage the entering and exiting of vehicles and record vehicle passing times. It can be controlled automatically via parking lot management system, or via handle, remote controller, button, etc.

- Adopts integrated machine core. Parallel gear decelerates linkage arm transmission to ensure stability and efficiency.
- Supports convenient side installation with compact structure.
- Adopts quenching process for carbon steel gear to realize wear-resistant and impact-resistant functions and extend product life.
- Adopts small DC brushless motor with low noise to increase output torque and realize precise intelligent control.
- Supports rebound for obstacle and opening priority.
- Adopts DC variable frequency control to enable smooth operation with fast boom pole opening and slow boom pole closing.
- Supports event log to enable convenient monitoring.
- Supports multiple anti-fall modes such as IR, vehicle detectors, and radars.
- Supports fault code detection on the nixie tube, log record, and abundant status indicating. Based on the fault code displayed on the nixie tube, you can realize quickly problems locating and maintenance.
- Supports manually opening boom pole. You can turn hand wheel to keep barrier gate opening during power cutoff.
- Delayed boom pole closing (10 s delay time by default). Supports 99 shifts (initial status 2 s, 2 s gap between each shift).
- Supports auto boom pole opening during power cutoff. The barrier gate can open automatically to allow fire trucks in (optional components required).
- Intergated with strip light to show barrier gate status



•

Specification

Barrier Housing		
Barrier Housing Material	SGCC	
Barrier Housing Thickness	1.5 mm	
Barrier Housing Door Thickness	1.2 mm	
Barrier Housing Color	Iron gray	
Barrier Housing Door Color	Orange red	
Boom Pole Installation Height	885 mm	
Body Indicators	with body indicator. Green: arrow indicator. Red: prohibition indicator	
Barrier Gate General		
Boom Pole Direction	Right by default, direction switchable	
Motor Type	DC brushless motor	
Matched Boom Pole Type	Octagonalstraight boom pole: 3 to 4 m	
Rising/Falling Speed	3 to 3 m: 3 s,4 to 4 m: 3 s	
Boom Pole Falling Delay	10 s by default (configurable), min. 2 s (every 2 s followed a gap)	
Number of Cycles	5,000,000	
Working Voltage	220 VAC	
Consumption	Max. 139 W	
Temperature and Humidity	Temperature: -30 °C to 60 °C (-22 °F to 140 °F),Humidity: ≤ 90%	
Rising Boom Pole for Poweroff	Optional, not supported by default	
Package		
Barrier Housing Dimensions (L $ imes$	1060 × 370 × 262 mm (41.73 × 14.57 × 10.31 inch)	
W × H)	$1000 \times 570 \times 202$ mm (41.75 × 14.57 × 10.51 mcm)	
Body Weight	43 ± 3 kg (94.8 ± 6.61 lb.)	
Body Dimensions (with Package,	1248 × 486 × 480 mm (49.13 × 19.13 × 18.9 inch)	
Without Boom Pole) (L \times W \times H)	1248 ~ 480 ~ 480 mm (49.13 ~ 19.13 ~ 16.9 mch)	
Body Weight (with Package,	47 ± 3 kg (103.61 ± 6.61 lb.)	
Without Boom Pole)		
Interface		
RS-485	1 group	
Rising to Limit	1 group	
Falling to Limit	1 group	
Open	1 group	
Close	1 group	
Stop	1 group	
IR/Vehicle Detector/Radar	1 group	
Traffic Signal Light	1 group, external power supply required, max. 220 VAC supported	
Approval		
	CE-RED	
RF	EN 300220-1 V3.1.1	
	EN 300220-2 V3.1.1	
	EN 301489-1 V2.2.3	
	EN 301489-3 V2.1.1	
	EN IEC 62311: 2020	



•

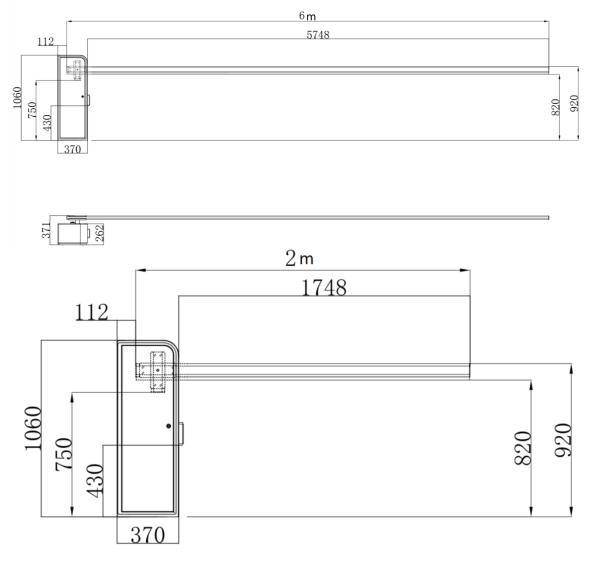
EMC	CE-EMC :
	EN 55032: 2015/A11: 2020 + A1: 2020,
	EN IEC 61000-3-2: 2019/A1: 2021,
	EN 61000-3-3: 2013 + A1: 2019/A2: 2021,
	EN 50130-4: 2011 + A1: 2014
Security	CE-LVD:
	EN 62368-1: 2014/A11: 2017
	CB:
	IEC 62368-1: 2014
	IEC 62368-1: 2018
Environment	ROHS
Protection	IP54, IK09
Boom Pole	
Boom Pole Color	White background with red bar
Boom Pole Weight	3 m boom pole with LED strip light: 3.4 \pm 0.3 kg (7.50 \pm 0.66 lb.)
	4 m boom pole with LED strip light: 4.4 \pm 0.3 kg (9.70 \pm 0.66 lb.)
Boom Pole Dimensions (with	3 m boom pole with LED strip light: 100 × 60 × 3035 mm (3.94 × 2.36 × 120.07 inch)
Package)	4 m boom pole with LED strip light: $100 \times 60 \times 4035$ mm (3.94 × 2.36 × 159.45 inch)
Boom Pole Weight (with	3 m boom pole with LED strip light: 4.0 \pm 0.3 kg (8.82 \pm 0.66 lb.)
Package)	4 m boom pole with LED strip light: 5.2 \pm 0.3 kg (11.46 \pm 0.66 lb.)
Color of Boom Pole with LED Strip Light	with LED strip light, green indicator for boom pole opening status
	Boom pole other status: red indicator
	Photometric parameters:
	Red: luminous flux 39.44 lm, light effect 17.86 lm/W
	Green: luminous flux 107.56 lm, light effect 45.65 lm/W
	Working life (lighting time): 5800 h
Boom Pole Dimensions	3 m boom pole with LED strip light: 95 × 49 × 3013 mm (3.74 × 1.93 × 118.62 inch)
	4 m boom pole with LED strip light: 95 \times 49 \times 4013 mm (3.74 \times 1.93 \times 157.99 inch)
Boom Pole Material	AL6061

Available Model

DS-TMG420/A(3 m light pole) DS-TMG420/A(4 m light pole)





Dimension



















Unit: mm



©Hikvision Digital Technology Co., Ltd. 2023 | Data subject to change without notice |